

Report for ENGL 1004 (section 005): ENGL COMPOSITION Adam Agostinelli - Spring 2019

Project Title: LSU Course Evaluation - Spring 2019

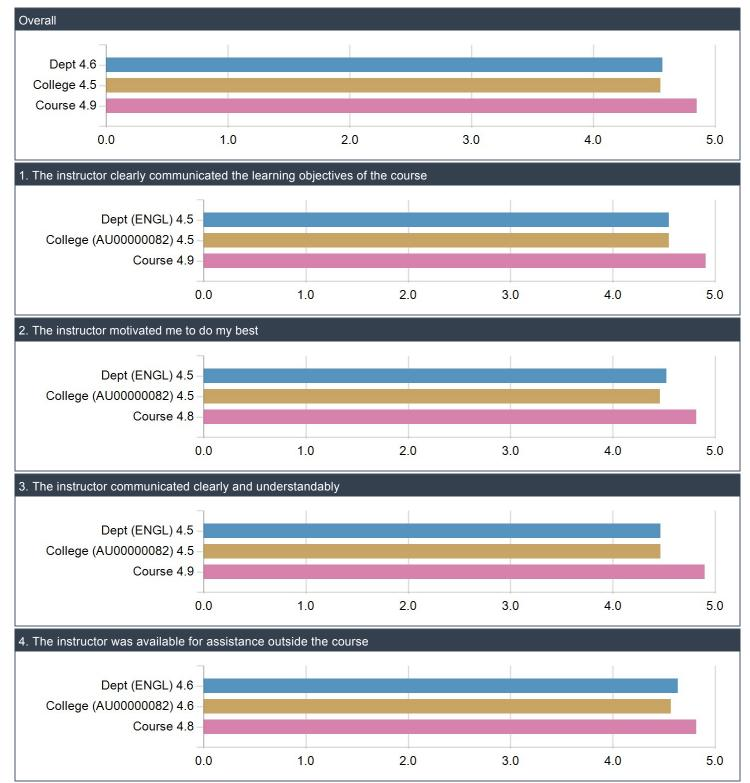
Course Audience: **13** Responses Received: **11** Response Ratio: **85%**



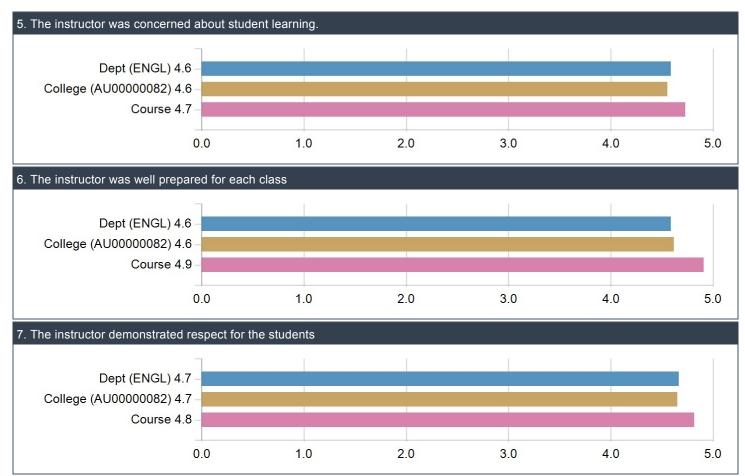
Creation Date: Thursday, May 9, 2019

Instructor Feedback

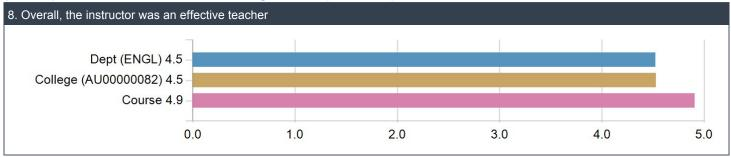
(HSS-01) Feedback for Instructor Adam Agostinelli:



```
Louisiana State University
```



(HSS-01) Feedback for Instructor Adam Agostinelli: (continued)



(HSS-01) Feedback for Instructor Adam Agostinelli:

	RespCount	SA	А	Av	D	SD	Freq(N/A)	Mean	STD
The instructor clearly communicated the learning objectives of the course	11	91%	9%	0%	0%	0%	0	4.9	0.3
The instructor motivated me to do my best	11	82%	18%	0%	0%	0%	0	4.8	0.4
The instructor communicated clearly and understandably	10	90%	10%	0%	0%	0%	0	4.9	0.3
The instructor was available for assistance outside the course	11	82%	18%	0%	0%	0%	0	4.8	0.4
The instructor was concerned about student learning.	11	82%	9%	9%	0%	0%	0	4.7	0.6
The instructor was well prepared for each class	11	91%	9%	0%	0%	0%	0	4.9	0.3
The instructor demonstrated respect for the students	11	82%	18%	0%	0%	0%	0	4.8	0.4
Overall, the instructor was an effective teacher	11	91%	9%	0%	0%	0%	0	4.9	0.3

(HSS-01) Feedback for Instructor Adam Agostinelli:

summary of all questions	in this secti	on					Value
Mean							4.9
Median							5.0
Standard Deviation							0.4
1. The instructor clearly co the course Strongly Agree (10) Agree (1) Average (0) Disagree (0) Strongly Disagr (0) [Total (11)]	9% 0% 0% 0%		91%	2. The instructor motivated Strongly Agree (9) Agree (2) Average (0) Disagree (0) Strongly Disagr (0) [Total (11)]	0% 0% 0%	18%	82%
C)	50%	100%		0	50%	100%
Statistics			Value	Statistics			Value
Response Ratio			85%	Response Ratio			85%
Mean			4.9	Mean			4.8
Median			5.0	Median			5.0
Standard Deviation			0.3	Standard Deviation			0.4

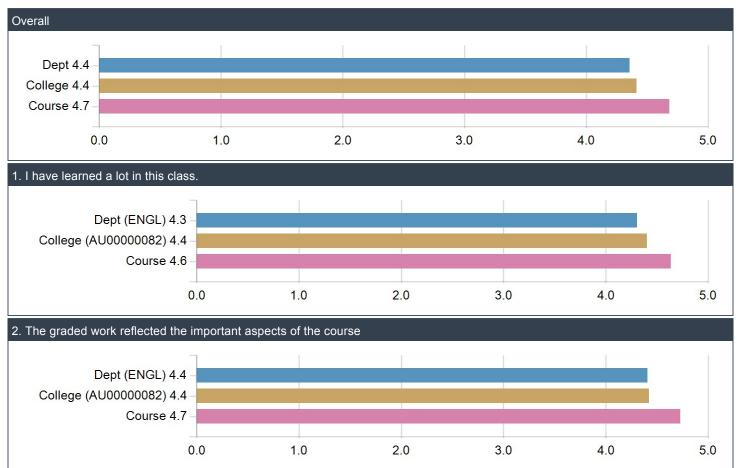
3. The instructor communicated clea	arly and unders	tandably	4. The instructor was available for ass	istance outsi	de the course
Strongly Agree (9) Agree (1) 10% Average (0) 0% Disagree (0) 0% Strongly Disagr (0) 0% [Total (10)]		90%	Strongly Agree (9) Agree (2) 18% Average (0) 0% Disagree (0) 0% Strongly Disagr (0) 0% [Total (11)]	5	82%
0	50%	100%	0	50%	100%
Statistics		Value	Statistics		Value
Response Ratio		77%	Response Ratio		85%
Mean		4.9	Mean		4.8
Median		5.0	Median		5.0
Standard Deviation		0.3	Standard Deviation		0.4
5. The instructor was concerned ab	out student lear	rning.	6. The instructor was well prepared for	each class	
Strongly Agree (9) Agree (1) 9% Average (1) 9% Disagree (0) 0% Strongly Disagr (0) 0% [Total (11)] 0	50%	82%	Strongly Agree (10) Agree (1) 9% Average (0) 0% Disagree (0) 0% Strongly Disagr (0) 0% [Total (11)] 0	50%	91%
Statistics		Value	Statistics		Value
Response Ratio		85%	Response Ratio		85%
Mean		4.7	Mean		4.9
Median		5.0	Median		5.0
Standard Deviation		0.6	Standard Deviation		0.3
7. The instructor demonstrated resp	ect for the stud	lents	8. Overall, the instructor was an effectiv	/e teacher	
Strongly Agree (9) Agree (2) 1 Average (0) 0% Disagree (0) 0% Strongly Disagr (0) 0% [Total (11)]	8%	82%	Strongly Agree (10) Agree (1) 9% Average (0) 0% Disagree (0) 0% Strongly Disagr (0) 0% [Total (11)]		91%
0	50%	100%	0	50%	100%
Statistics		Value	Statistics		Value
Response Ratio		85%	Response Ratio		85%
Mean		4.8	Mean		4.9
Median		5.0	Median		5.0
Standard Deviation		0.4	Standard Deviation		0.3

(HSS-02) Comments for Instructor Adam Agostinelli

Comments
He is a good professor for English, he is kind and well prepared
Adam is the best teacher in my entire life.
You did a great job
Great teacher, that's all I have to say.

Course Feedback

(HSS-03) Feedback about Course ENGL 1004 (section 005): ENGL COMPOSITION:



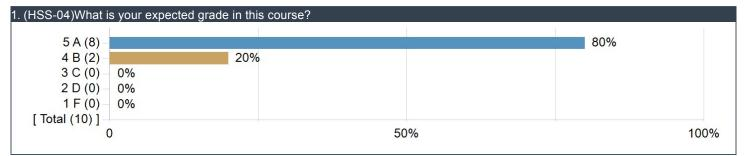
(HSS-03) Feedback about Course ENGL 1004 (section 005): ENGL COMPOSITION:

	Resp	%	Mean	SA	А	Av	D	SD	Freq(N/A)
I have learned a lot in this class.	11	85%	4.6	7	4	0	0	0	0
The graded work reflected the important aspects of the course	11	85%	4.7	8	3	0	0	0	0

(HSS-03) Feedback about Course ENGL 1004 (section 005): ENGL COMPOSITION:

Competency Statistics									V	alue
Mean										4.7
Median										5.0
Standard Deviation										0.5
1. I have learned a lot in th	is class.				2. The graded work reflected	ed the in	nportant as	spects o	of the cour	rse
Strongly Agree (7) Agree (4) Average (0) Disagree (0) Strongly Disagr (0) [Total (11)]	0% 0%	36%	64%	%	Strongly Agree (8) Agree (3) Average (0) Disagree (0) Strongly Disagr (0) [Total (11)]	0% 0% 0%	27%	%	73%	0%
Statistics			Val	ue	Statistics				Va	alue
Response Count				11	Response Count					11
Mean			4	.6	Mean					4.7
Median			5	5.0	Median					5.0
Standard Deviation			C).5	Standard Deviation					0.5

(HSS-04)What is your expected grade in this course?



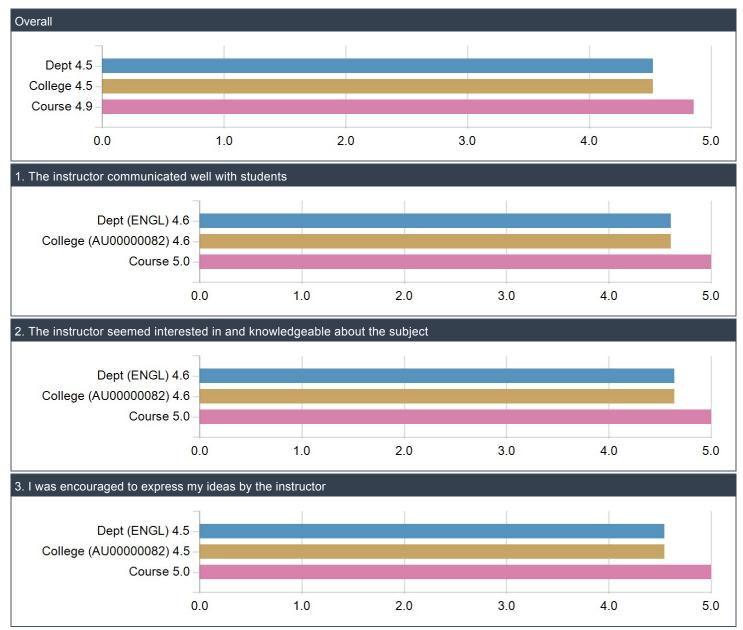
(HSS-05) Comments about Course ENGL 1004 (section 005): ENGL COMPOSITION

Comments
It is important to the well writing in English, especially if you are a grad student
It's a pretty good course without TOO MUCH ASSIGNMENT!!!
Good course, learned a lot of good habits.

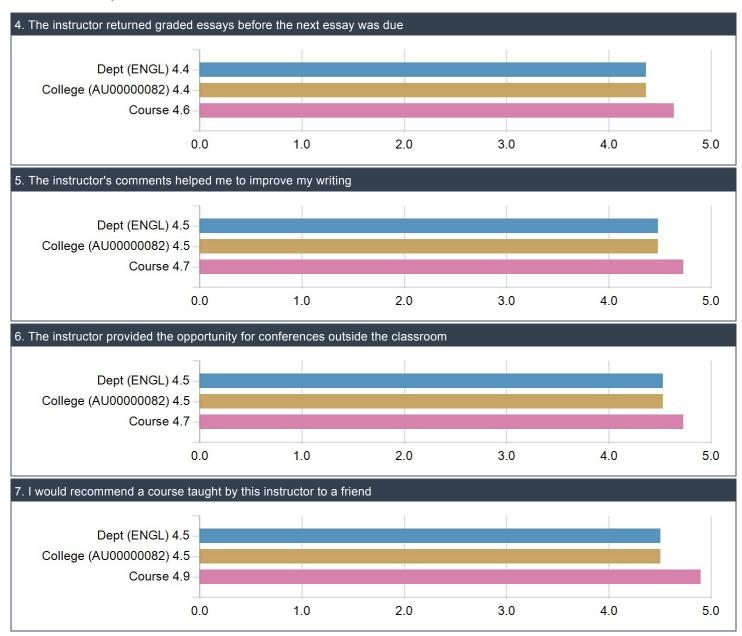
(HSS-FENG-01) Feedback for Instructor Adam Agostinelli:

	RespCount	SA	А	Av	D	SD	Freq(N/A)	Mean	STD
The instructor communicated well with students	11	100%	0%	0%	0%	0%	0	5.0	0.0
The instructor seemed interested in and knowledgeable about the subject	11	100%	0%	0%	0%	0%	0	5.0	0.0
I was encouraged to express my ideas by the instructor	11	100%	0%	0%	0%	0%	0	5.0	0.0
The instructor returned graded essays before the next essay was due	11	73%	18%	9%	0%	0%	0	4.6	0.7
The instructor's comments helped me to improve my writing	11	73%	27%	0%	0%	0%	0	4.7	0.5
The instructor provided the opportunity for conferences outside the classroom	11	82%	9%	9%	0%	0%	0	4.7	0.6
I would recommend a course taught by this instructor to a friend	10	90%	10%	0%	0%	0%	0	4.9	0.3

(HSS-FENG-01) Feedback for Instructor Adam Agostinelli:



```
Louisiana State University
```



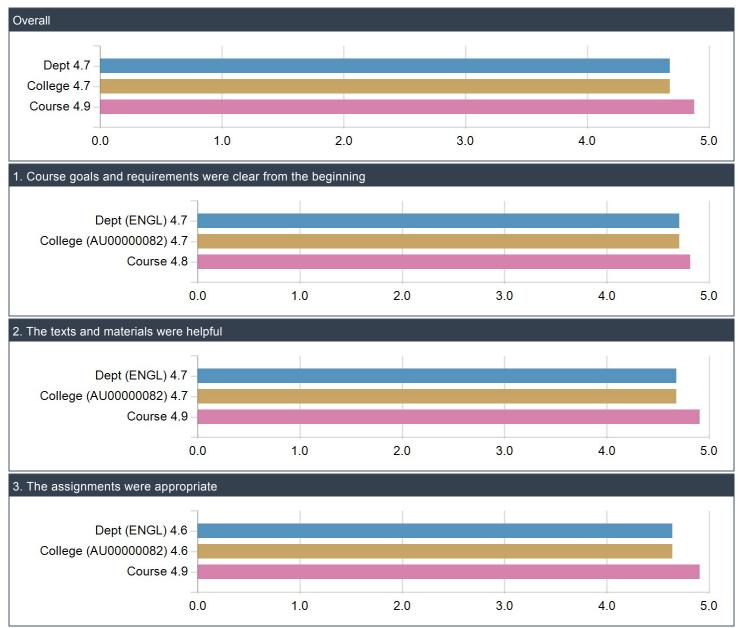
(HSS-FENG-01) Feedback for Instructor Adam Agostinelli:

summary of all questions in this section	Value
Mean	4.9
Median	5.0
Standard Deviation	0.4

1. The instructor communicated well	l with students		2. The instructor seemed interest the subject	ted in and knowledgeable about
Strongly Agree (11) Agree (0) 0% Average (0) 0% 0% Disagree (0) 0% 0% Strongly Disagr (0) 0% 0%		100%	Strongly Agree (11) Agree (0) - 0% Average (0) - 0% Disagree (0) - 0% Strongly Disagr (0) - 0% [Total (11)]	100%
0	50%	100%	0	50% 100%
Statistics		Value	Statistics	Value
Response Ratio		85%	Response Ratio	85%
Mean		5.0	Mean	5.0
Median		5.0	Median	5.0
Standard Deviation		0.0	Standard Deviation	0.0
3. I was encouraged to express my in	deas by the instr	uctor	4. The instructor returned graded was due	essays before the next essay
Strongly Agree (11) - Agree (0) - 0% Average (0) - 0% Disagree (0) - 0% Strongly Disagr (0) - 0%		100%	Strongly Agree (8) Agree (2) Average (1) Disagree (0) - 0% Strongly Disagr (0) - 0%	18% %
[Total (11)] 0	50%	100%	[Total (11)] 0	50% 100%
Statistics		Value	Statistics	Value
Response Ratio		85%	Response Ratio	85%
Mean		5.0	Mean	4.6
Median			moun	. .0
		5.0	Median	5.0
Standard Deviation		5.0 0.0		
Standard Deviation 5. The instructor's comments helped	I me to improve i	0.0	Median	5.0 0.7
5. The instructor's comments helped Strongly Agree (8) Agree (3) Average (0) 0% Disagree (0) 0% Strongly Disagr (0) 0%	d me to improve i	0.0	Median Standard Deviation 6. The instructor provided the opp the classroom Strongly Agree (9) Agree (1) 99 Average (1) 99 Disagree (0) 0% Strongly Disagr (0) 0%	5.0 0.7 portunity for conferences outside 82%
5. The instructor's comments helped Strongly Agree (8) Agree (3) Average (0) Disagree (0) 0%		0.0 my writing	Median Standard Deviation 6. The instructor provided the opp the classroom Strongly Agree (9) Agree (1) - 99 Average (1) - 99 Disagree (0) - 0%	5.0 0.7 portunity for conferences outside 82%
5. The instructor's comments helped Strongly Agree (8) Agree (3) Average (0) Disagree (0) Strongly Disagr (0) [Total (11)]	27%	0.0 my writing 73%	Median Standard Deviation 6. The instructor provided the opp the classroom Strongly Agree (9) Agree (1) 99 Average (1) 99 Disagree (0) 0% Strongly Disagr (0) [Total (11)]	5.0 0.7 portunity for conferences outside 82%
5. The instructor's comments helped Strongly Agree (8) Agree (3) Average (0) Disagree (0) Strongly Disagr (0) [Total (11)] 0	27%	0.0 my writing 73% 100%	Median Standard Deviation 6. The instructor provided the opp the classroom Strongly Agree (9) Agree (1) 99 Average (1) 99 Disagree (0) 0% Strongly Disagr (0) 0% [Total (11)] 0	5.0 0.7 portunity for conferences outside 82% % % 50% 100%
5. The instructor's comments helped Strongly Agree (8) Agree (3) Average (0) Disagree (0) Strongly Disagr (0) [Total (11)] 0 Statistics	27%	0.0 my writing 73% 100% Value	Median Standard Deviation 6. The instructor provided the opp the classroom Strongly Agree (9) Agree (1) 99 Average (1) 99 Disagree (0) 0% Strongly Disagr (0) [Total (11)] 0 Statistics	5.0 0.7 Dortunity for conferences outside 82% % % 50% 100% Value
5. The instructor's comments helped Strongly Agree (8) Agree (3) Average (0) Disagree (0) Strongly Disagr (0) [Total (11)] 0 Statistics Response Ratio	27%	0.0 my writing 73% 100% Value 85%	Median Standard Deviation 6. The instructor provided the opp the classroom Strongly Agree (9) Agree (1) 99 Average (1) 99 Disagree (0) 0% Strongly Disagr (0) 0% [Total (11)] 0 Statistics Response Ratio	5.0 0.7 portunity for conferences outside 82% % % 50% 100% Value 85%

7. I would recommend a co	ourse taugh	t by this instruc	ctor to a friend
Strongly Agree (9) Agree (1) Average (0) Disagree (0) Strongly Disagr (0) [Total (10)]	10% 0% 0% 0%	50%	90%
Statistics			Value
Response Ratio			77%
Mean			4.9
Median			5.0
Standard Deviation			0.3

(HSS-FENG-02) Feedback about Course ENGL 1004 (section 005): ENGL COMPOSITION:



(HSS-FENG-02) Feedback about Course ENGL 1004 (section 005): ENGL COMPOSITION:

	Resp	%	Mean	SA	А	Av	D	SD	Freq(N/A)
Course goals and requirements were clear from the beginning	11	85%	4.8	10	0	1	0	0	0
The texts and materials were helpful	11	85%	4.9	10	1	0	0	0	0
The assignments were appropriate	11	85%	4.9	10	1	0	0	0	0

(HSS-FENG-02) Feedback about Course ENGL 1004 (section 005): ENGL COMPOSITION:

Competency Statistics			Value
Mean			4.9
Median			5.0
Standard Deviation			0.4
1. Course goals and requirements were	e clear from the beginning	2. The texts and materials were helpful	
Strongly Agree (10) Agree (0) 0% Average (1) 9% Disagree (0) 0% Strongly Disagr (0) 0% [Total (11)] 0	91% 50% 100%	Strongly Agree (10) Agree (1) 9% Average (0) 0% Disagree (0) 0% Strongly Disagr (0) 0% [Total (11)] 0 50	91% 0% 100%
Statistics	Value	Statistics	Value
Response Count	11	Response Count	11
Mean	4.8	Mean	4.9
Median	5.0	Median	5.0
Standard Deviation	0.6	Standard Deviation	0.3
3. The assignments were appropriate Strongly Agree (10) Agree (1) 9% Average (0) 0% Disagree (0) 0% Strongly Disagr (0) 0% [Total (11)] 0	91% 50% 100%		
Statistics	Value		
Response Count	11		
Mean	4.9		
Median	5.0		
Standard Deviation	0.3		

(HSS-FENG-03)Student Self Evaluation:

5 Strongly Agree (8) 73% 4 Agree (3) 27% 3 Average (0) 0% 2 Disagree (0) 0% 1 Strongly Disa (0) 0% [Total (11)] 0 0 50% 1 Strongly Disa (0) 0% [Total (11)] 0 0 50% 1 Strongly Disa (0) 0% [Total (11)] 0 0 50% 1 Strongly Disa (0) 0% [Total (11)] 0 0 50% 1 Strongly Disa (0) 0% [Total (11)] 0 0 50% 1 Strongly Disa (0) 0% [Total (11)] 0 0 50% 1 Strongly Disa (0) 0% [Total (11)] 0 0 50% 100% 100% 11 Response Count 11 Mean 4.7 Median 5.0	1. I learned to come up wit	h topics for writing		2. I learned how to organize my time tasks	for different types of writing
Response Count 111 Response Count 111 Mean 4.5 Mean 4.2 Median 5.0 Standard Deviation 5.0 Standard Deviation 0.7 Standard Deviation 1.1 3.1 learned to plan and organize my writing 4.1 learned to direct my writing to a particular audience 5 5 Strongly Agree (7) 64% 4. learned to direct my writing to a particular audience 5 1 Strongly Disa (0) 0% 0% 2 Disagree (0) 0% 36% 64% 1 Strongly Disa (0) 0% 100% 1 5 5 100% 100% 10% 10% 1 10 50% 100% 1	4 Agree (3) 3 Average (1) 2 Disagree (0) 1 Strongly Disa (0) [Total (11)]	9% 0% 0%		4 Agree (2) 18 3 Average (2) 18 2 Disagree (1) 9% 1 Strongly Disa (0) 0% [Total (11)]	3% 3%
Response Count 111 Response Count 111 Mean 4.5 Mean 4.2 Median 5.0 Standard Deviation 5.0 Standard Deviation 0.7 Standard Deviation 1.1 3.1 learned to plan and organize my writing 4.1 learned to direct my writing to a particular audience 5 5 Strongly Agree (7) 64% 4. learned to direct my writing to a particular audience 5 1 Strongly Disa (0) 0% 0% 2 Disagree (0) 0% 36% 64% 1 Strongly Disa (0) 0% 100% 1 5 5 100% 100% 10% 10% 1 10 50% 100% 1	Statistics		Value	Statistics	Value
Mean 4.5 Mean 4.2 Median 5.0 Median 5.0 Standard Deviation 0.7 Standard Deviation 1.1 3. Hearned to plan and organize my writing 4. Hearned to direct my writing to a particular audience 4. Hearned to direct my writing to a particular audience 5. Strongly Agree (7) 64% 4. Hearned to direct my writing to a particular audience 5. Strongly Agree (7) 64% 1. Strongly Disa (0) 0% 100% 2. Disagree (0) 0% 2. Disagree (0) 0% 1. Strongly Disa (0) 0% 1. Strongly Disa (0) 0% 1.00% Statistics Value Response Count 11 Mean 4.6 Median 5.0 Standard Deviation 0.5 Standard Deviation 0.5 Standard Deviation 0.5 Standard Deviation 0.5 Standard Deviation 0.5 S. Hearned to state a main idea and support if with concreter information 5.5 Strongly Agree (3) 2.7% 73% 1. Strongly Disa (0) 0% 73% 3. Average (0) 0% 10% <td></td> <td></td> <td></td> <td></td> <td></td>					
Median 5.0 Median 5.0 Standard Deviation 0.7 Standard Deviation 1.1 3. Hearned to plan and organize my writing 4. I learned to direct my writing to a particular audience 5 5 Strongly Agree (7) 64% 4 Agree (4) 38% 4 Agree (4) 36% 64% 4 Agree (7) 1 Strongly Disa (0) 0% 2 0% 64% 2 Disagree (0) 0% 100% 2 0% 64% 1 Strongly Disa (0) 0% 100% 1 1 64% Response Count 11 Mean 4.6 Median 5.0 Standard Deviation 0.5 Standard Deviation 0.5 Standard Deviation 0.5 5 Strongly Agree (8) 73% 4 Agree (3) 27% 73% 5 Strongly Agree (8) 73% 4 Agree (3) 27% 73% 5 Strongly Agree (9) 0% 100% 1 5 Strongly Disa (0) 0% 10% 1 1 1 1 6 Agree (3) 27% 73% 5 Strongly Agree (8) 27%					
Standard Deviation 0.7 Standard Deviation 1.1 3. I learned to plan and organize my writing 4. I learned to direct my writing to a particular audience 5 Strongly Agree (7) 4 Agree (4) 36% 3 Average (0) 0% 64% 2 Disagree (0) 0% 2 Disagree (0) 0% 0% 2 Disagree (0) 1 Strongly Disa (0) 0% 10% 0 50% 100% Statistics Value Response Count 11 Mean 4.6 Median 5.0 Standard Deviation 0.5 5 Strongly Agree (8) 27% 3 Average (0) 0% 4 Agree (3) 27% 3 Average (0) 0% 1 I strongly Disa (0) 0% 1 Total (11)] 0 5 Strongly Agree (8) 73% 4 Agree (3) 27% 3 Average (0) 0% 1 Strongly Disa (0) 0% 1 Total (11)] 0 0 50% 1 Strongly Disa (0) 0%					
5 Strongly Agree (7) 64% 5 Strongly Agree (7) 64% 4 Agree (4) 36% 36% 3 Average (0) 0% 2 Disagree (0) 0% 1 Strongly Disa (0) 0% 100% Statistics Value Statistics Value Response Count 11 Mean 4.6 Median 5.0 Standard Deviation 0.5 5 Strongly Agree (8) 27% 73% 4 Agree (0) 0% 27% 3 Average (0) 0% 20% 1 Strongly Agree (8) 27% 3 Average (0) 0% 20% 1 Strongly Disa (0) 0% 100% 1 Strongly Disa (0) 0% 10%	Standard Deviation		0.7	Standard Deviation	1.1
$\begin{array}{c c c c c c c c c c c c c c c c c c c $	3. I learned to plan and org	anize my writing		4. I learned to direct my writing to a p	particular audience
Response Count 11 Response Count 11 Mean 4.6 Mean 4.6 Median 5.0 Median 5.0 Standard Deviation 0.5 Standard Deviation 0.5 5.1 learned to state a main idea and support it with concrete information 6.1 learned how to revise my writing 6.1 learned how to revise my writing 5 Strongly Agree (8) 27% 73% 73% 4 Agree (3) 27% 73% 2 Disagree (0) 0% 0% 0% 0% 73% 5 Strongly Agree (8) 73% 73% 1 Strongly Disa (0) 0% 0% 0% 0% 100% 1 Strongly Disa (0) 0% 100% Statistics Value Statistics Value Response Count 11 Mean 4.7 Mean 4.7 Median 5.0 Median 5.0	4 Agree (4) 3 Average (0) 2 Disagree (0) 1 Strongly Disa (0) [Total (11)]	0% 0% 0%		4 Agree (4) 3 Average (0) 0% 2 Disagree (0) 0% 1 Strongly Disa (0) 0% [Total (11)]	36%
Mean 4.6 Mean 4.6 Median 5.0 Median 5.0 Standard Deviation 0.5 Standard Deviation 0.5 5. I learned to state a main idea and support it with concrete information 6.1 learned how to revise my writing 6.1 learned how to revise my writing 5 Strongly Agree (8) 73% 5 Strongly Agree (8) 73% 4 Agree (3) 27% 73% 5 Strongly Agree (8) 73% 2 Disagree (0) 0% 2 73% 5 Strongly Agree (8) 73% 1 Strongly Disa (0) 0% 0% 1 Strongly Disa (0) 0% 73% 1 Statistics Value Statistics Value Statistics Value Response Count 11 Mean 4.7 Mean 4.7 Median 5.0 Median 5.0 Mean 5.0	Statistics		Value	Statistics	Value
Mean 4.6 Mean 4.6 Median 5.0 Standard Deviation 5.0 Standard Deviation 0.5 Standard Deviation 0.5 5. I learned to state a main idea and support it with concrete information 6.1 learned how to revise my writing 6.1 learned how to revise my writing 5 Strongly Agree (8) 73% 73% 5 Strongly Agree (8) 73% 4 Agree (3) 27% 73% 73% 73% 5 Strongly Agree (8) 27% 73% 73% 1 Strongly Disa (0) 0% 0% 0% 1 Strongly Disa (0) 0% 100% 1 Strongly Disa (0) 0% Statistics Value Statistics Value Response Count 11 Response Count 11 Mean 4.7 Mean 4.7 Median 5.0 Median 5.0	Response Count				
Standard Deviation0.5Standard Deviation0.55. I learned to state a main idea and support it with concrete information6.1 learned how to revise my writing6.1 learned how to revise my writing5 Strongly Agree (8) 4 Agree (3) 3 Average (0) 2 Disagree (0) 1 Strongly Disa (0) [Total (11)] 027% 0%73% 4 Agree (3) 3 Average (0) 0%5 Strongly Agree (8) 4 Agree (3) 3 Average (0) 0%73% 4 Agree (3) 0 0%73% 4 Agree (3) 0 0%73% 0 0%10% 	Mean		4.6	Mean	4.6
5. I learned to state a main idea and support it with concrete information 6. I learned how to revise my writing 5 Strongly Agree (8) 73% 4 Agree (3) 27% 3 Average (0) 0% 2 Disagree (0) 0% 0% 0% 1 Strongly Disa (0) 0% 0 50% 100% 100% Statistics Value Response Count 11 Mean 4.7 Median 5.0	Median		5.0	Median	5.0
information 5 Strongly Agree (8) 4 Agree (3) 3 Average (0) 2 Disagree (0) 0% 0% 0% 0% 0% 0% 0% 0% 0% 0% 0% 0% 0% 0% 0% 0% 0% 1 Strongly Disa (0) [Total (11)] 0 50% 10% 1 Strongly Disa (0) [Total (11)] 0 50% 10% 10% 5 Statistics Value Response Count 11 Mean 4.7 Median 5.0	Standard Deviation		0.5	Standard Deviation	0.5
4 Agree (3) 27% 3 Average (0) 0% 2 Disagree (0) 0% 1 Strongly Disa (0) 0% [Total (11)] 0 50% 100% Statistics Value Response Count 11 Median 4.7 Median 5.0	5. I learned to state a main information	idea and support it v	with concrete	6. I learned how to revise my writing	
StatisticsValueStatisticsValueResponse Count11Response Count11Mean4.7Mean4.7Median5.0Median5.0	4 Agree (3) - 3 Average (0) - 2 Disagree (0) - 1 Strongly Disa (0) - [Total (11)] -	0% 0% 0%		4 Agree (3) 3 Average (0) 0% 2 Disagree (0) 0% 1 Strongly Disa (0) 0% [Total (11)]	27%
Response Count11Response Count11Mean4.7Mean4.7Median5.0Median5.0		, 50%		-	
Mean4.7Mean4.7Median5.0Median5.0					
Median 5.0 Median 5.0				· ·	
	Standard Deviation				0.5

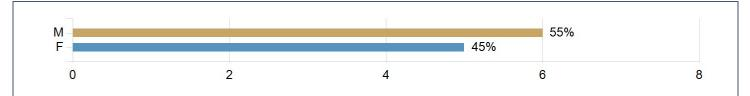
 I learned to choose effect and paragraphs 	ctive word	s and write	e effecti	ve sentences	8. I learned ways to proofr	ead my o	wn work		
5 Strongly Agree (6) 4 Agree (4) 3 Average (1) 2 Disagree (0) 1 Strongly Disa (0) [Total (11)]	9% 0% 0%	36%	55%		5 Strongly Agree (8) 4 Agree (2) 3 Average (1) 2 Disagree (0) 1 Strongly Disa (0) [Total (11)]	9% 0% 0%	18%		73%
)	50%	0	100%	10 10 10 10 10 10 10 10 10 10 10 10 10 1	0	5	0%	100%
Statistics				Value	Statistics				Value
Response Count				11	Response Count				11
Mean				4.5	Mean				4.6
Median				5.0	Median				5.0
Standard Deviation				0.7	Standard Deviation				0.7

(HSS-FENG-03)Student Self Evaluation: (continued)

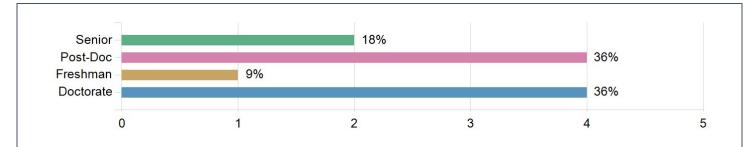
9. I learned to evaluate my own and peer review, conferencing or class	d other people's v	writing through	10. I increased my confidence abo outside the classroom	out writing in future cla	asses and
5 Strongly Agree (7) 4 Agree (4) 3 Average (0) 2 Disagree (0) 1 Strongly Disa (0) [Total (11)] 0	36% 50%	100%	5 Strongly Agree (6) 4 Agree (5) 3 Average (0) 2 Disagree (0) 1 Strongly Disa (0) [Total (11)] 0	55% 45% 50%	100%
Statistics		Value	Statistics		Value
Response Count		11	Response Count		11
Mean		4.6	Mean		4.5
Median		5.0	Median		5.0
Standard Deviation		0.5	Standard Deviation		0.5

Demographic Information

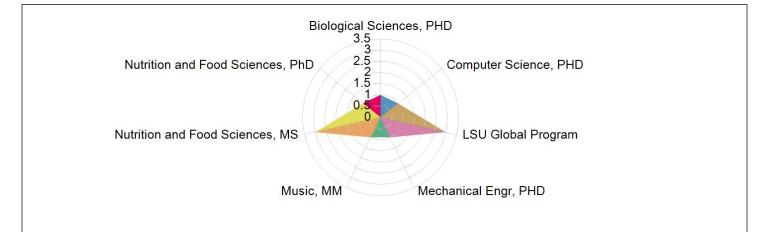
Gender



Classification



Primary Major



Louisiana State University